

Overview of the 2018 Legislative Session

March 15, 2018

10:30 a.m. - 11:30 a.m. EDT



Upcoming Events!

Stormwater Operator Certification Classes <u>http://www.florida-stormwater.org/training-center</u>

Stormwater Operator Re-Certification Online Webinars

- April 3, 2018
- November 6, 2018

Annual Conference – Celebrating FSA's 25TH Anniversary!

https://www.florida-stormwater.org/conference

June 13-15, 2018

Sanibel Harbour Marriott, Ft. Myers

Also...2018 SWU Surveys – Due Now!

do it right. with integrity.

Water Management Green Infrastructure Environmental Compliance Sea Level Rise Strategies



www.appliedfl.com

Engineers | Scientists | Advocates

Coming Soon!

FSA's 2018 Stormwater Utility Report on USB



Mark Hammond, PE, MBA



• 30-year career with SWFWMD

- Resource Management Division Director
- Oversaw bureaus for water supply, flood protection, natural systems, and water quality
- Initiatives include conservation, reuse, ASR, watershed management, MFLs, FARMS, and SWIM
- Lead in Central Florida Water Initiative (CFWI)

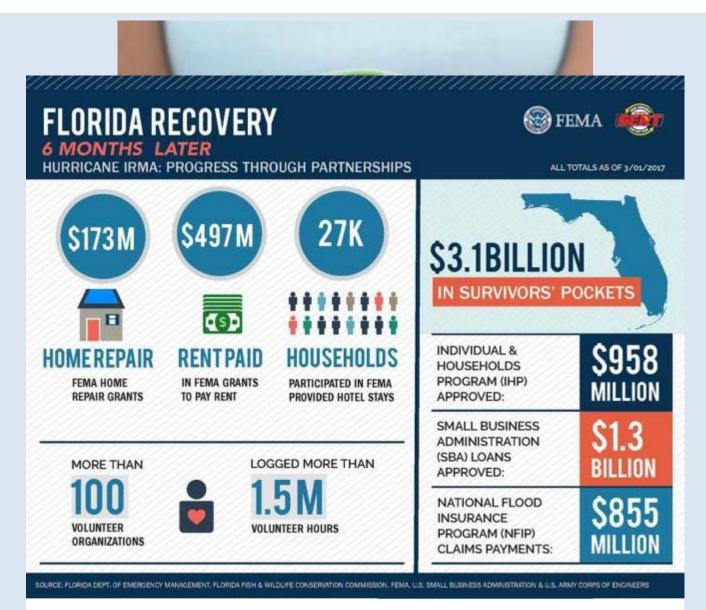
mhammond@appliedfl.com

Sea Level Rise Strategies



www.appliedfl.com





hmgp@appliedfl.com



Meet the Presenters





Kurt Spitzer

Catherine Bray



Today's Overview

- 1. General Background for 2018 Session
- 2. Primary water and related Legislation of interest to Local Government
- 3. The Constitutional Revision Commission
- 4. What to look for in 2019



- 1. Florida's Fiscal Condition
- 2. Little interest in springs and water quality/supply
- 3. Mostly "defense" as opposed to offense/defense
- 4. Exogenous influences on "the process" pronounced

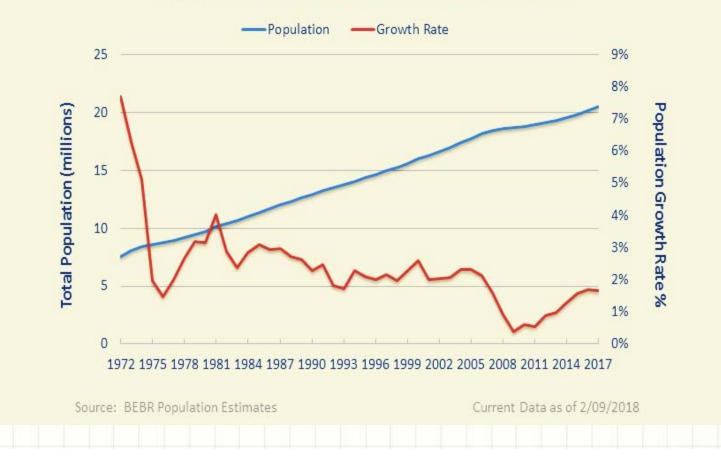


1. Florida's Fiscal Condition

- Generally stable, especially when compared to other states
- But...a long ways off from pre-recession in terms of tax revenues



FLORIDA POPULATION AND GROWTH RATE



PEOF FSA

Change in Tax Revenue From Each State's Peak Quarter, Adjusted for Inflation



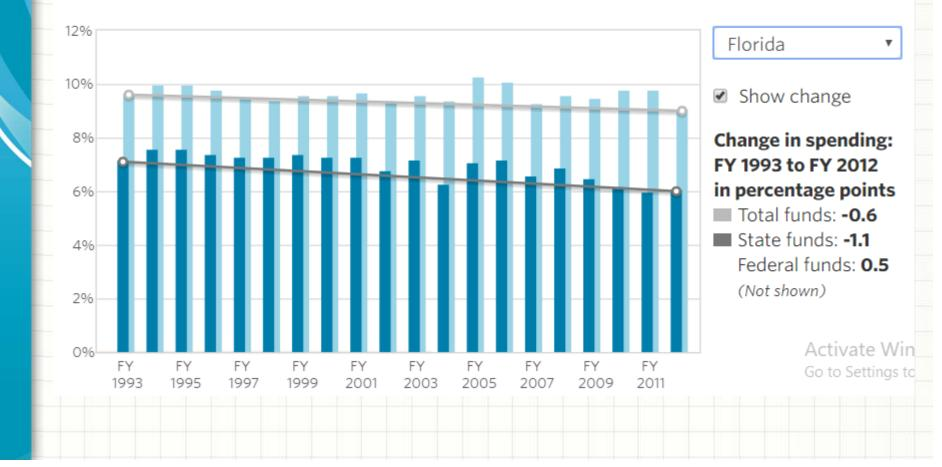
📕 50 states 📕 Florida

Trends in Spending as a Share of Personal Income, FY 1993-2012

1003

50 states: From state funds From total funds (state and federal)

FSA

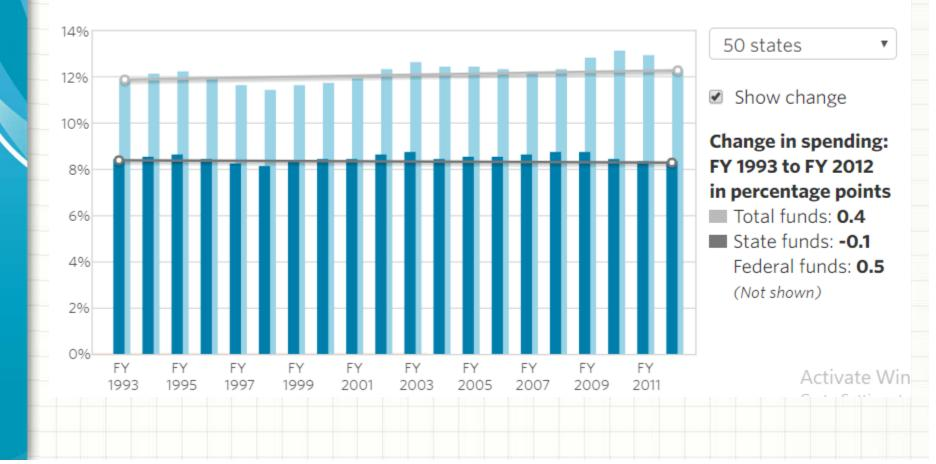


Trends in Spending as a Share of Personal Income, FY 1993-2012

1003-201

50 states: From state funds From total funds (state and federal)

FSA





- 2. Little interest in springs and water quality/supply
 - Springs/water bills handled in 2014 through 2015-16
 - No appetite for major water legislation



- 3. Mostly defense as opposed to offense & defense
 - SB 574
 - HB 7087
 - CRC 95 (Constitutional Revision Commission)



- 4. Pronounced exogenous influences on "the process"
 - 2016 national election

- Upcoming 2018 Florida elections
- Cloud over 2018 Session, beginning in 2017



Resources on FSA website

www.florida-stormwater.org/legislative

- ✓ Priority Issues
- ✓ General bills being tracked by FSA
- ✓ White Papers
- ✓ News Clips





Member Login 🔒

Search our site

28



Legislative Page (Members Only)

Quick Links: Bills - News - White Papers / Current Year - Previous Year

Legislative reports produced by FSA are intended for the benefit of the membership and to further the policies and objectives of the Association. Some documents may contain confidential information that further distribution to other parties may be detrimental to the interests of the overall membership. Please use discretion and good judgment if electronic communications are sent to other parties. FSA reserves the right to discontinue providing access to legislative reports and other communications to any party at anytime.

2018 Regular Session

- FSA Priority Issues
- Official Website of the Florida Legislature
- 2017-18 Constitutional Revision Commission

2018 Bills Being Tracked

(Not seeing table below? Make sure your pop up blocker is off)

Number	Title	Sponsor	Last Action
<u>HB 131</u>	Coastal Management	Peters	9/14/2017
<u>SB 158</u>	Florida Communities Trust	Brandes	8/28/2017
<u>SB 174</u>	Coastal Management	Hukill	3/1/2018
<u>HB 203</u>	Environmental Regulation Commission	Willhite	11/6/2017

White Papers and Short Bill Summaries

File Name	Date Added
HB 7087 Analysis	2/23/2018
CRC 95 Analysis	1/25/2018
EPA-DEP draft MOA	1/12/2018
Nutrient Removal Cost Comparison	12/11/2017
Reclaimed Water White Paper	2/28/2017
10/2 Permits White Paper	3/12/2015
Septic Tank White Paper	2/26/2015
Wetlands White Paper	1/28/2015
News Feeds	
Florida's Appropriations Process 101 * Legislative IQ * - 3/8/2018	
<u>State Economy</u> * Legislative IQ * - 3/5/2018	
Agriculture and Natural Resources Appropriations * Legislative IQ * - 3/2/2018	
Lobbying and Ethics	



 \checkmark

- **HB 7043** Authorized FDEP to assume responsibility for dredge and fill (wetlands) permitting programs from federal government. Specific details remain to be determined via Memoranda of Agreement between FDEP and EPA/Corps. A primary environmental priority of Governor and industry; supported by EPA. *Passed.*
- HB 7087 Omnibus tax package for 2018. Amended to provide that local governments could not prohibit the sale of goods/products subject to state sales tax; amendment later removed. *Passed.*



 \checkmark

- HB 7063 Florida Forever/Environmental Resources.
 Consolidated allocations of Florida Forever Act \$\$ into three categories; prohibited uses for CIP, water resources and land management. *Failed*.
 - Required W/WWT systems to develop asset management plans.
 - Required projects permitted under 10/2 general permit to certify that they do not contribute to WQ violations.
 - Required FDOT to coordinate with area stakeholders to redirect stormwater for beneficial use.



- **SB 370** Florida Forever/Environmental Resources. Created a statutory distribution of Land Acquisition Trust Fund requiring \$100M to be distributed annually. *Failed.*
- **Appropriations Bill** Funded Florida Forever program at \$100+ million for FY 2018-19. *Passed.* Budget also included:
 - \$50M for springs restoration

 \checkmark

\$60M for beach restoration programs, including more than \$11M for beaches damaged by Hurricane Irma.




 \checkmark

SB 574/HB 521 – Pre-emption of Regulatory Authority over Trees. Originally drafted as broad pre-emption of all local powers regarding the regulation of trees and other vegetation. Subsequently amended to pre-empt only those regulations that apply in ROW owned/operated by drainage districts/WMDs. *Failed.*



 \checkmark

HB 1149 – General environmental policy. Directs FDEP/WMDs to reissue the construction phase of an expired environmental resource permit under certain conditions; promotes the use of reclaimed water for aquifer recharge; requires cities/counties to address contamination of recyclable material; provides an exemption from certain requirements for mitigation areas created by a local government; establishes program presuming WWT compliance with WQ standards if meets certain programmatic criteria. **Passed.**





 \checkmark

SWU Fee "Fix" – Amendments clarifying application of SWU fees to schools and state agencies were not introduced. *See* <u>www.florida-stormwater.org/Litigation/</u>

New Developments

- West Palm Beach v. Palm Beach County School Board
- City of Ocala process with Marion County School Board



 \checkmark

- Fertilizer Pre-Emption Amendments or legislation pre-empting the ability of local governments to regulate the use of consumer fertilizer were not introduced, although such ordinances may have been captured by HB 7087 in its original form.
- **"Non-Agricultural BMPs"** Legislation to limit or repeal the 2016 requirement that FDEP established rules requiring implementation of non-agricultural BMPs by local governments was not introduced.
 - FDEP has discontinued new rulemaking efforts for implementation



 \checkmark

- **OSTDS** Legislation to expand 2016 approach for OSTDS in springsheds to other impaired waters were introduced but did not move.
- **OSTDS** Amendments to gut 2016 approach for OSTDS in springsheds by delaying implementation 1) by six months or 2) until a study was completed were offered to several bills but did not pass.



 \checkmark

Stormwater Regulations – Bills prohibiting local governments from adopting or enforcing any new ordinance or regulation providing for water quality "standards" or "regulations" for stormwater discharges to surface waters, wetlands or groundwater that were more stringent than those established by FDEP were not introduced.



Constitutional Revision Commission

- Proposal #95 A very broadly-worded proposal that would eliminate most regulatory powers of local governments. Creates a new Section in the Florida Constitution to prohibit a county, city or special district from adopting/implementing regulations unless the regulation:
 - Applies exclusively within the respective entity's own boundary
 - Does not intrude or impede commerce or trade across the respective entity's boundaries
- ✓ Failed in committee but CRC rules allow reconsideration of any measure by the full CRC.

FFSA 1993-2018

Fiscal Year	Vetoed	Total Budget	Governor
2000-2001	\$313,151,997	\$50,919,951,413	Jeb Bush
2001-2002	\$288,833,856	\$48,331,164,980	Jeb Bush
2002-2003	\$207,205,478	\$50,408,981,797	Jeb Bush
2003-2004	\$21,169,517	\$53,502,561,910	Jeb Bush
2004-2005	\$349,344,689	\$58,036,663,978	Jeb Bush
2005-2006	\$179,572,268	\$63,076,088,492	Jeb Bush
2006-2007	\$447,907,053	\$71,326,284,400	Jeb Bush
2007-2008	\$459,167,584	\$71,953,311,480	Charlie Christ
2008-2009	\$251,140,000	\$65,024,050,364	Charlie Christ
2009-2010	\$6,000,000	\$66,536,360,098	Charlie Christ
2010-2011	\$171,573,068	\$70,377,423,887	Charlie Christ
2011-2012	\$615,347,550	\$69,676,639,159	Rick Scott
2012-2013	\$142,752,177	\$70,036,652,091	Rick Scott
2013-2014	\$367,950,394	\$74,298,188,334	Rick Scott
2014-2015	\$68,850,121	\$77,081,082,124	Rick Scott
2015-2016	\$461,387,164	\$78,697,999,841	Rick Scott
2016-2017	\$256,144,027	\$82,348,890,492	Rick Scott
2017-2018	\$11,900,000,000	\$82,418,458,905	Rick Scott
2018-2019	TBD	\$88,700,000,000	Rick Scott

FSA 1993-2018

Year	Governor	President	Speaker	Bills Filed*	Bills Passed	% Passed
2001	Jeb Bush	John McKay	Tom Feeney	2,251	362	16%
2002	Jeb Bush	John McKay	Tom Feeney	2,428	403	17%
2003	Jeb Bush	James King	Johnnie Byrd	2,553	412	16%
2004	Jeb Bush	James King	Johnnie Byrd	2,691	497	18%
2005	Jeb Bush	Tom Lee	Allan Bense	2,483	393	16%
2006	Jeb Bush	Tom Lee	Allan Bense	2,482	386	16%
2007	Charlie Crist	Ken Pruitt	Marco Rubio	2,545	345	14%
2008	Charlie Crist	Ken Pruitt	Marco Rubio	2,504	313	13%
2009	Charlie Crist	Jeff Atwater	Ray Sansom	2,371	271	11%
2010	Charlie Crist	Jeff Atwater	Larry Cretul	2,478	301	12%
2011	Rick Scott	Mike Haridopoplos	Dean Cannon	2,186	295	13%
2012	Rick Scott	Mike Haridopoplos	Dean Cannon	2,052	292	14%
2013	Rick Scott	Don Gaetz	Will Weatherford	1,848	286	15%
2014	Rick Scott	Don Gaetz	Will Weatherford	1,817	264	15%
2015	Rick Scott	Andy Gardiner	Steve Crisafulli	1,754	232	13%
2016	Rick Scott	Andy Gardner	Steve Crisafulli	1,814	279	15%
2017	Rick Scott	Joe Negron	Rick Corcoran	1,676	241	14%
2018	Rick Scott	Joe Negron	Rick Corcoran	1,654	200	12%
	* Does not in	clude appropriations p	rojects, resolutions, et	с.		



What to Anticipate next Session (March 2019)

Possible Issues

- 1. Water
 - ✓ Reclaimed water
 - ✓ OSTDS policy
- Regulatory "Reform" Pre-Emption of local regulatory authority
 - ✓ Local regulatory authority over wetlands
 - ✓ Stormwater regulations





(888) 221-3124

do it right. with integrity.

Water Management Green Infrastructure Environmental Compliance Sea Level Rise Strategies



www.appliedfl.com

Engineers | Scientists | Advocates



Upcoming Events!

Stormwater Operator Certification Classes http://www.florida-stormwater.org/training-center Stormwater Operator Re-Certification Online Webinars - April 3, 2018 - November 6, 2018 Annual Conference – Celebrating FSA's 25TH Anniversary! https://www.florida-stormwater.org/conference June 13-15, 2018 Sanibel Harbour Marriott, Ft. Myers 2018 SWU Surveys – Due Now!



THANK YOU FOR JOINING US!

WWW.FLORIDA-STORMWATER.ORG/WEBINARS

info@florida-stormwater.org

888-221-3124